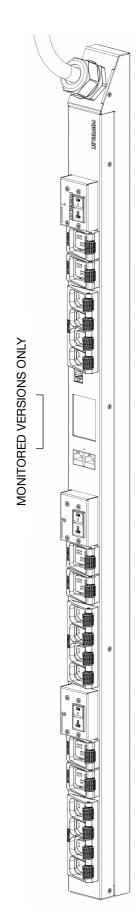
POWERLOK RACK PDU SPECIFICATION



Specific Configurations								
COLOR	CARBON		RED		WHITE		BLUE	
WHIP LENGTH	6 FT	10 FT	6 FT	10 FT	6 FT	10 FT	6 FT	10 FT
MONITORED MODEL	PL8317M-06C	PL8317M-10C	PL8317M-06R	PL8317M-10R	PL8317M-06W	PL8317M-10W	PL8317M-06B	PL8317M-10B
SWITCHED READY MODEL	PL8317S-06C	PL8317S-10C	PL8317S-06R	PL8317S-10R	PL8317S-06W	PL8317S-10W	PL8317S-06B	PL8317S-10B
DESCRIPTION	RACK PDU, 41", 30A 120/208V WYE 3PH, 15-C13 & 3-C19, L21-30P, CORDLOK							
MONITORING	REMOTE COMM & UNIT DISPLAY, ENVIROLOK READY							
SWITCHING	REMOTE COMM & UNIT DISPLAY, ENVIROLOK READY, SWITCHLOK READY							
POWER	30A 120/208V 3PH (8.6 kW)							
PLUG TYPE	L21-30P							
UNIT LENGTH	41 INCHES							
RECEPTACLES	15-C13 & 3-C19							
CORDLOK	YES							

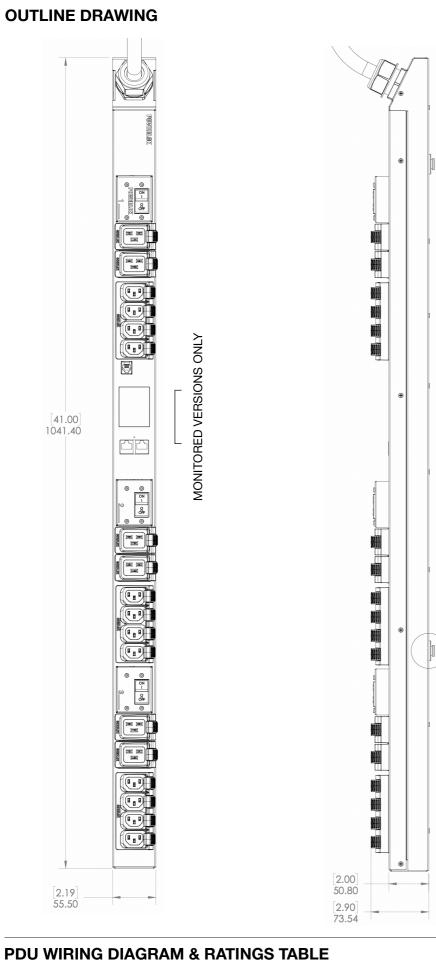
Universal Specification			
Over Current Protection	20A UL489 magnetic breakers		
Power Whip	See PDU Ratings Table - page 2		
Heavy Steel - Powder Coat Color	Per PowerLok specific configuration for color		
Rack PDU Type	Vertical Rack-mount		
Toolless Mounting: Center Spacing	24.50"		
Manufactured in the USA	Yes		
Product Warranty	7-year from date of shipment, repair or replace.		
Certification/Agency Approvals	TUV Certified to UL/CSA 60950-1 with NOM Addendum for Mexico, FCC Part 15 Class A conformance, RoHS compliant		
Operating Environment	0-60C (32-149F), 5-95% relative humidity, 0-10,000ft (0-3000 meters) elevation.		
Storage Environment	-25-65C (-13-149F), 5-95% relative humidity, 0-10,000ft (0-3000 meters) elevation.		
Chassis Dimensions (LxWxD)	40.98"L x 2.18"W x 2.0"D		
Package Dimensions (LxWxD)	49.0"L x 22.0"W x 4.8"D (3&4-Pack), 49.0"L x 11.0"W x 4.8"D (1&2-Pack)		
Pallet Dimensions (LxWxD)	49"L x 44"W x 5.0"D		
Rack PDU Weight	12.0 lbs.		
Packaged Weight (each)	14.0 lbs.		
Monitored & Switched Versio	ns Only		
Monitoring Accuracy	Voltage: +/- 0.5% at nominal. Current: within 0.5% from 1A to 30A typical. +/1% of measurement from 500mA to 30A.		
Total Unit & Group Monitoring	Aggregate (kWh, W, VA) plus Phase: A, B, C Line Currents, plus Group: 1, 2, 3 Monitoring (kWh, W, VA, PF, V, A)		
Network Interface	Ethernet RJ-45, 10 Mbit/s, 100 Mbit/s		
Transport/Internet	TCP/IP v4, v6		
HTTP/HTTPS Webserver SNMP-V1/V2c/V3 Network Management DHCP for dynamic IP address request from a server on the network. Remote firmware upgrade using FTP.			
Touch & Rotatable Digital Display	Touch to rotate / touch to view data screens		
Internal RMS Voltage Sensor	Yes		
Internal RMS Current Sensor	Yes		
Environmental Monitoring	Optional EnviroLok daisy chain temp/humidity (optional - up to 4 sensors). Monitoring accuracy +/- 0.2C and +/- 2% Rh.		


MADE AND ROBOTICALLY SOLDERED IN THE USA

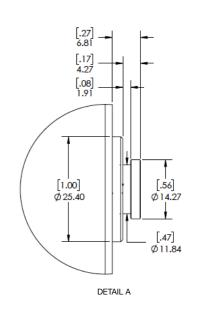
POWERLOK


*CUSTOMER SIGNATURE: DATE:	UNLESS OTHERWISE SPECIFIED, ALL DIMENSIONS ARE IN	Gateview Technologies, Inc.		
*PRIOR TO MANUFACTURING, BUILD MODELS REQUIRE CUSTOMER SIGN-OFF.	MM AND TOLERANCES ARE: X = +/- 0.5	TITLE: RACK PDU SPECIFICATION		
BY SIGNING, CUSTOMER AGREES THAT THIS ORDER IS NON-CANCELABLE AND NON-RETURNABLE.	.X = +/- 0.25 .XX = +/- 0.13 $X^{\circ} = +/- 0.5^{\circ}$	DRAWING NUMBER: SP-PL8317	SHEET: 1 OF 2	

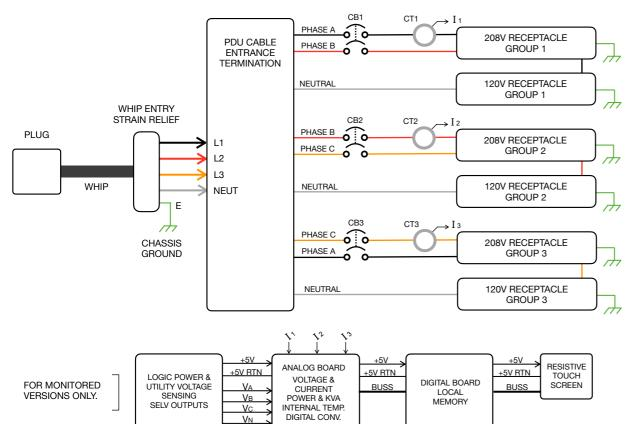
THIS SPECIFICATION AND ITS CONTENTS ARE THE PROPERTY OF GATEVIEW TECHNOLOGIES, INC. AND SHALL NOT BE COPIED OR REPRODUCED FOR ANY PURPOSES OTHER THAN APPLICATION OF PRODUCT MANUFACTURED BY GATEVIEW TECHNOLOGIES. THIS DRAWING IS SUBJECT TO CHANGE WITHOUT NOTICE.











_
NEMA L21-30P
10GA 5-WIRE SOOW
120/208V WYE 3PH
50/60 HZ
30A
24A
PH A-B 16A MAX CONT.
PH B-C, I6A MAX CONT.
PH C-A, I6A MAX CONT.

MADE AND ROBOTICALLY SOLDERED IN THE USA

POWERLOK

*CUSTOMER SIGNATURE:	DATE:	UNLESS OTHERWISE SPECIFIED, ALL DIMENSIONS ARE IN	Gateview Technologies, Inc.		
*PRIOR TO MANUFACTURING, BUILD MODELS REQUIRE CUSTOMER SIGN-OFF. BY SIGNING, CUSTOMER AGREES THAT THIS ORDER IS NON-CANCELABLE AND NON-RETURNABLE.		MM AND TOLERANCES ARE: X = +/- 0.5 .X = +/- 0.25 .XX = +/- 0.13 X° = +/- 0.5°	TITLE: RACK PDU SPECIFICATION		
			DRAWING NUMBER: SP-PL8317	SHEET: 2 OF 2	

THIS SPECIFICATION AND ITS CONTENTS ARE THE PROPERTY OF GATEVIEW TECHNOLOGIES, INC. AND SHALL NOT BE COPIED OR REPRODUCED FOR ANY PURPOSES OTHER THAN APPLICATION OF PRODUCT MANUFACTURED BY GATEVIEW TECHNOLOGIES. THIS DRAWING IS SUBJECT TO CHANGE WITHOUT NOTICE.