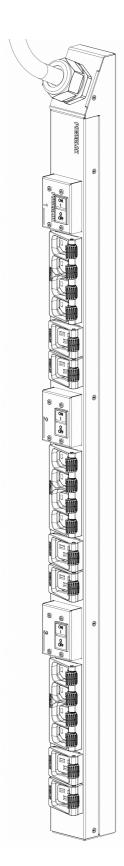
POWERLOK RACK PDU SPECIFICATION



Specific Configurations									
COLOR	CAR	CARBON		RED		WHITE		BLUE	
WHIP LENGTH	6 FT	10 FT	6 FT	10 FT	6 FT	10 FT	6 FT	10 FT	
BASIC MODEL	PL8421B-06C	PL8421B-10C	PL8421B-06R	PL8421B-10R	PL8421B-06W	PL8421B-10W	PL8421B-06B	PL8421B-10B	
DESCRIPTION	RACK PDU, 36",	RACK PDU, 36", 30A 208/240V DELTA 3PH, 21-C13, L15-30P, CORDLOK							
MONITOIRING	NONE	NONE							
SWITCHING	NONE	NONE							
POWER	30A 208/240V 3F	30A 208/240V 3PH (10.0 kW)							
PLUG TYPE	L15-30P	L15-30P							
UNIT LENGTH	36 INCHES	36 INCHES							
RECEPTACLES	21-C13	21-C13							
CORDLOK	YES	YES							

Universal Specification				
Over Current Protection	20A UL489 magnetic breakers			
Power Whip	See PDU Ratings Table - page 2			
Heavy Steel - Powder Coat Color	Per PowerLok specific configuration for color			
Rack PDU Type	Vertical Rack-mount			
Toolless Mounting: Center Spacing	24.50"			
Manufactured in the USA	Yes			
Product Warranty	7-year from date of shipment, repair or replace.			
Certification/Agency Approvals	TUV Certified to UL/CSA 60950-1 with NOM Addendum for Mexico, FCC Part 15 Class A conformance, RoHS compliant			
Operating Environment	0-60C (32-149F), 5-95% relative humidity, 0-10,000ft (0-3000 meters) elevation.			
Storage Environment	-25-65C (-13-149F), 5-95% relative humidity, 0-10,000ft (0-3000 meters) elevation.			
Chassis Dimensions (LxWxD)	36"L x 2.18"W x 2.0"D			
Package Dimensions (LxWxD)	49.0"L x 22.0"W x 4.8"D (3&4-Pack), 49.0"L x 11.0"W x 4.8"D (1&2-Pack)			
Pallet Dimensions (LxWxD)	49"L x 44"W x 5.0"D			
Rack PDU Weight	11.3 lbs.			
Packaged Weight (each)	13.3 lbs.			

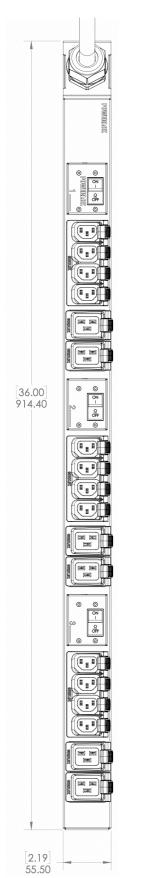
MADE AND ROBOTICALLY SOLDERED IN THE USA


POWERLOK

*CUSTOMER SIGNATURE:	SPECIFIED, ALL	UNLESS OTHERWISE SPECIFIED, ALL DIMENSIONS ARE IN	Gateview Technologies, Inc.		
*PRIOR TO MANUFACTURING, BUILD MODELS REQUIRE CUSTOMER SIGN-OFF.		MM AND TOLERANCES ARE: X = +/- 0.5	TITLE: RACK PDU SPECIFICATION		
BY SIGNING, CUSTOMER AG THIS ORDER IS NON-CANC NON-RETURNABLE.		.X = +/- 0.25 .XX = +/- 0.13 X° = +/- 0.5°	DRAWING NUMBER: SP-PL8421	SHEET: 1 OF 2	

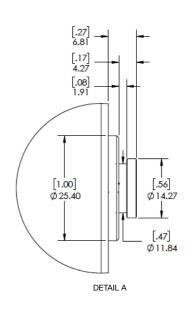
THIS SPECIFICATION AND ITS CONTENTS ARE THE PROPERTY OF GATEVIEW TECHNOLOGIES, INC. AND SHALL NOT BE COPIED OR REPRODUCED FOR ANY PURPOSES OTHER THAN APPLICATION OF PRODUCT MANUFACTURED BY GATEVIEW TECHNOLOGIES. THIS DRAWING IS SUBJECT TO CHANGE WITHOUT NOTICE.

OUTLINE DRAWING









SEE CONFIGURATION TABLE FOR ACTUAL PLUG & OUTLETS

PLUG/OUTLETS

L15-30P 30A/250V MAX RATED INPUT



IEC 60320 C13 10A/250V INTL. & 15A/250V N.A. MAX RATED OUTPUT



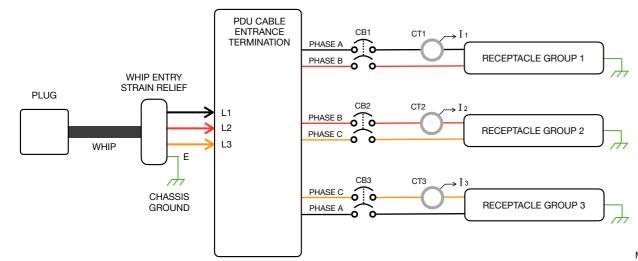
IEC 60320 C19 16A/250V INTL. & 20A/250V N.A. MAX RATED OUTPUT



NEMA L6-30R . 30A/250V MAX RATED OUTPUT



PDU WIRING DIAGRAM & RATINGS TABLE



INPUT POWER:				
WHIPTYPE	10GA 4-WIRE SOOW			
VOLTAGE	208/240V DELTA 3PH			
FREQUENCY	50/60 HZ			
RATED AMPS	30A			
MAX CONT.AMPS	24A			
OUTPUT POWER:				
GROUP I	PH A-B, 16A MAX CONT.			
GROUP 2	PH B-C, 16A MAX CONT.			
GROUP 3	PH C-A, I6A MAX CONT.			

MADE AND ROBOTICALLY SOLDERED IN THE USA

POWERLOK

ADE AND NOBOTIOALLY GOLDLINED IN THE GOA					
*CUSTOMER SIGNATURE:	DATE:	UNLESS OTHERWISE SPECIFIED, ALL DIMENSIONS ARE IN	Gateview Technologies, Inc.		
*PRIOR TO MANUFACTURING, BUILD MODELS REQUIRE CUSTOMER SIGN-OFF. BY SIGNING. CUSTOMER AGREES THAT		MM AND TOLERANCES ARE: X = +/- 0.5	TITLE: RACK PDU SPECIFICATION		
THIS ORDER IS NON-CANC NON-RETURNABLE.		.X = +/- 0.25 .XX = +/- 0.13 X° = +/- 0.5°	DRAWING NUMBER: SP-PL8421	SHEET: 2 OF 2	

THIS SPECIFICATION AND ITS CONTENTS ARE THE PROPERTY OF GATEVIEW TECHNOLOGIES, INC. AND SHALL NOT BE COPIED OR REPRODUCED FOR ANY PURPOSES OTHER THAN APPLICATION OF PRODUCT MANUFACTURED BY GATEVIEW TECHNOLOGIES. THIS DRAWING IS SUBJECT TO CHANGE WITHOUT NOTICE.