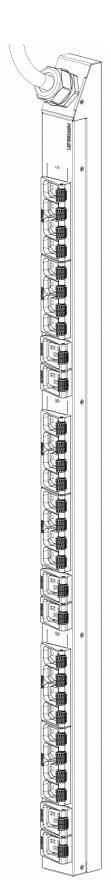
POWERLOK RACK PDU SPECIFICATION



Specific Configurations									
COLOR	CAR	CARBON		RED		WHITE		BLUE	
WHIP LENGTH	6 FT	10 FT	6 FT	10 FT	6 FT	10 FT	6 FT	10 FT	
BASIC MODEL	PL8718B-06C	PL8718B-10C	PL8718B-06R	PL8718B-10R	PL8718B-06W	PL8718B-10W	PL8718B-06B	PL8718B-10B	
DESCRIPTION	RACK PDU, 41	RACK PDU, 41", 20A 240/415V WYE 3PH, 24-C13 & 6-C19, IEC 309 (IP44), CORDLOK							
MONITOIRING	NONE	NONE							
SWITCHING	NONE	NONE							
POWER	240/415V WYE	240/415V WYE 3PH (11.5 kW)							
PLUG TYPE	IEC 309 (IP44)	IEC 309 (IP44)							
UNIT LENGTH	41 INCHES	41 INCHES							
RECEPTACLES	24-C13 & 6-C1	24-C13 & 6-C19							
CORDLOK	YES	YES							

Universal Specification				
Over Current Protection	None			
Power Whip	See PDU Ratings Table - page 2			
Heavy Steel - Powder Coat Color	Per PowerLok specific configuration for color			
Rack PDU Type	Vertical Rack-mount			
Toolless Mounting: Center Spacing	24.50"			
Manufactured in the USA	Yes			
Product Warranty	7-year from date of shipment, repair or replace.			
Certification/Agency Approvals	TUV Certified to UL/CSA 60950-1 with NOM Addendum for Mexico, FCC Part 15 Class A conformance, RoHS compliant			
Operating Environment	0-60C (32-149F), 5-95% relative humidity, 0-10,000ft (0-3000 meters) elevation.			
Storage Environment	-25-65C (-13-149F), 5-95% relative humidity, 0-10,000ft (0-3000 meters) elevation.			
Chassis Dimensions (LxWxD)	40.98"L x 2.18"W x 2.0"D			
Package Dimensions (LxWxD)	49.0"L x 22.0"W x 4.8"D (3&4-Pack), 49.0"L x 11.0"W x 4.8"D (1&2-Pack)			
Pallet Dimensions (LxWxD)	49"L x 44"W x 5.0"D			
Rack PDU Weight	12.0 lbs.			
Packaged Weight (each)	14.0 lbs.			

MADE AND ROBOTICALLY SOLDERED IN THE USA

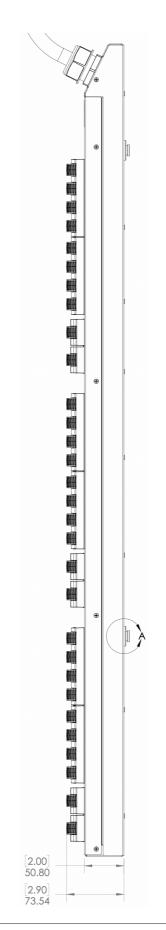
POWERLOK


*CUSTOMER SIGNATURE:	DATE:	UNLESS OTHERWISE SPECIFIED, ALL DIMENSIONS ARE IN	Gateview Technologies, Inc.		
*PRIOR TO MANUFACTURING, BUILD MODELS REQUIRE CUSTOMER SIGN-OFF. BY SIGNING, CUSTOMER AGREES THAT THIS ORDER IS NON-CANCELABLE AND NON-RETURNABLE.		MM AND TOLERANCES ARE: X = +/- 0.5 X = +/- 0.25 .XX = +/- 0.13 X° = +/- 0.5°	TITLE: RACK PDU SPECIFICATION		
			DRAWING NUMBER: SP-PL8718	SHEET: 1 OF 2	

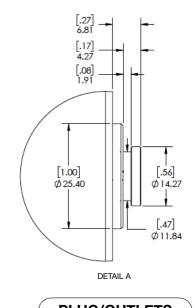
THIS SPECIFICATION AND ITS CONTENTS ARE THE PROPERTY OF GATEVIEW TECHNOLOGIES, INC. AND SHALL NOT BE COPIED OR REPRODUCED FOR ANY PURPOSES OTHER THAN APPLICATION OF PRODUCT MANUFACTURED BY GATEVIEW TECHNOLOGIES. THIS DRAWING IS SUBJECT TO CHANGE WITHOUT NOTICE.

[41.00] 1041.40 55.50

OUTLINE DRAWING







PLUG/OUTLETS

SEE CONFIGURATION TABLE FOR ACTUAL PLUG & OUTLETS

NEMA L22-20P 20A/200-415V 16A DERATED INPUT



IEC 60309 4P5W IP44 SPLASHPROOF 20A/200-415V 16A DERATED INPUT



IEC 60309 4P5W IP67 WATERTIGHT 20A/200-415V 16A DERATED INPUT



IEC 60320 C13 10A/250V INTL. & 15A/250V N.A. MAX RATED OUTPUT



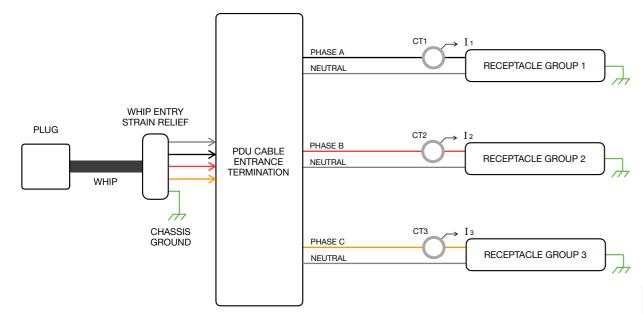
IEC 60320 C19 16A/250V INTL. & 20A/250V N.A. MAX RATED OUTPUT



NEMA L6-20R . 20A/250V MAX RATED OUTPUT



PDU WIRING DIAGRAM & RATINGS TABLE



INPUT POWER:				
WHIP TYPE	12GA 5-WIRE SOOW			
VOLTAGE	240/415V WYE 3PH			
FREQUENCY	50/60 HZ			
RATED AMPS	20A			
MAX CONT.AMPS	16A			
OUTPUT POWER:				
GROUP I	PH A-N, 16A MAX CONT.			
GROUP 2	PH B-N, 16A MAX CONT.			
GROUP 3	PH C-N, I6A MAX CONT.			

MADE AND ROBOTICALLY SOLDERED IN THE USA

POWERLOK

*CUSTOMER SIGNATURE:	DATE:	UNLESS OTHERWISE SPECIFIED, ALL DIMENSIONS ARE IN	Gateview Technologies, Inc.		
*PRIOR TO MANUFACTURING, BUILD MODELS REQUIRE CUSTOMER SIGN-OFF. BY SIGNING, CUSTOMER AGREES THAT THIS ORDER IS NON-CANCELABLE AND NON-RETURNABLE.		MM AND TOLERANCES ARE: X = +/- 0.5 X = +/- 0.25 .XX = +/- 0.13 X° = +/- 0.5°	TITLE: RACK PDU SPECIFICATION		
			DRAWING NUMBER: SP-PL8718	SHEET: 2 OF 2	

THIS SPECIFICATION AND ITS CONTENTS ARE THE PROPERTY OF GATEVIEW TECHNOLOGIES, INC. AND SHALL NOT BE COPIED OR REPRODUCED FOR ANY PURPOSES OTHER THAN APPLICATION OF PRODUCT MANUFACTURED BY GATEVIEW TECHNOLOGIES. THIS DRAWING IS SUBJECT TO CHANGE WITHOUT NOTICE.