UNIT LENGTH
RECEPTACLES

CORDLOK

72 INCHES

YES

36-C13 & 6-C19

Specific Configurations								
COLOR	CAR	CARBON RED WHITE		BLUE				
WHIP LENGTH	6 FT	10 FT	6 FT	10 FT	6 FT	10 FT	6 FT	10 FT
SWITCHED READY MODEL	PL8732S-06C	PL8732S-10C	PL8732S-06R	PL8732S-10R	PL8732S-06W	PL8732S-10W	PL8732S-06B	PL8732S-10B
MONITORED MODEL	PL8732M-06C	PL8732M-10C	PL8732M-06R	PL8732M-10R	PL8732M-06W	PL8732M-10W	PL8732M-06B	PL8732M-10B
BASIC MODEL	PL8732B-06C	PL8732B-10C	PL8732B-06R	PL8732B-10R	PL8732B-06W	PL8732B-10W	PL8732B-06B	PL8732B-10B
DESCRIPTION	RACK PDU, 72", 30A 240/415V WYE 3PH, 36-C13 & 6-C19, IEC 309 (IP44), CORDLOK							
POWER	30A 240/415V WYE 3PH (17.2 kW)							
PLUG TYPE	IEC 309 (IP44) SPLASHPROOF							


Universal Specification		
Over Current Protection	20A UL489 magnetic breakers	
Power Whip	See PDU Ratings Table - page 2	
Heavy Steel - Powder Coat Color	Per PowerLok specific configuration for color	
Rack PDU Type	Vertical Rack-mount	
Toolless Mounting: Center Spacing	61.25"	
Manufactured in the USA	Yes	
Product Warranty	7-year from date of shipment, repair or replace.	
Certification/Agency Approvals	TUV Certified to UL/CSA 60950-1 with NOM Addendum for Mexico, FCC Part 15 Class A conformance, RoHS compliant	
Operating Environment	0-60C (32-149F), 5-95% relative humidity, 0-10,000ft (0-3000 meters) elevation.	
Storage Environment	-25-65C (-13-149F), 5-95% relative humidity, 0-10,000ft (0-3000 meters) elevation.	
Chassis Dimensions (LxWxD)	72.0"L x 2.18"W x 2.0"D	
Package Dimensions (LxWxD)	80.0"L x 22.0"W x 4.8"D (3&4-Pack), 80.0"L x 11.0"W x 4.8"D (1&2-Pack)	
Pallet Dimensions (LxWxD)	82"L x 44"W x 5.0"D	
Rack PDU Weight	18.3 lbs.	
Packaged Weight (each)	20.3 lbs.	
Monitored & Switched Versi	ons Only	
MONITORING TYPE:	REMOTE & TOUCHSCREEN DISPLAY, ENVIROLOK READY. SWITCHED READY	
Monitoring Accuracy	Voltage: +/- 0.5% at nominal. Current: within 0.5% from 1A to 30A typical. +/1% of measurement from 500mA to 30A.	
Total Unit & Group Monitoring	Aggregate (kWh, W, VA) plus Phase: A, B, C Line Currents, plus Group: 1, 2, 3 Monitoring (kWh, W, VA, PF, V, A)	
Network Interface	Ethernet RJ-45, 10 Mbit/s, 100 Mbit/s	
Transport/Internet	TCP/IP v4, v6	
Network Applications	HTTP/HTTPS Webserver SNMP-V1/V2c/V3 Network Management DHCP for dynamic IP address request from a server on the network. Remote firmware upgrade using FTP.	
Touch & Rotatable Digital Display	Touch to rotate / touch to view data screens	
Internal RMS Voltage Sensor	Yes	
Internal RMS Current Sensor	Yes	
Environmental Monitoring	Optional EnviroLok daisy chain temp/humidity (optional - up to 4 sensors). Monitoring accuracy +/- 0.2C and +/- 2% Rh.	

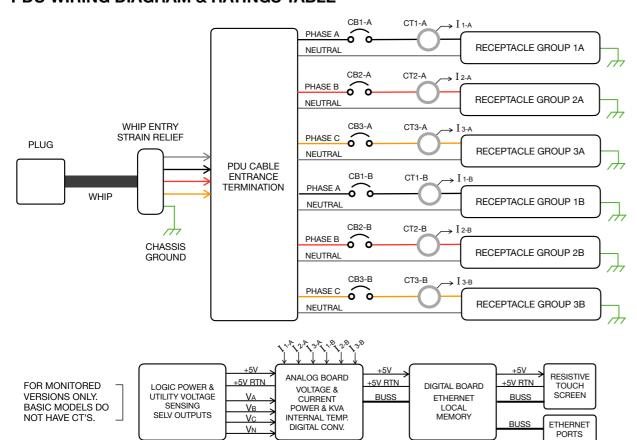
MADE AND ROBOTICALLY SOLDERED IN THE USA

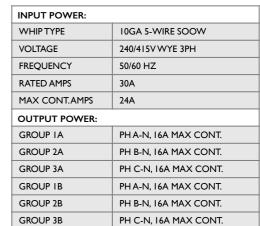
POWERLOK

WADE AND ROBUTICALL	.Y SOLDERED I	N THE USA		
*CUSTOMER SIGNATURE:	DATE:	UNLESS OTHERWISE SPECIFIED, ALL DIMENSIONS ARE IN	Gateview Technolo	gies, Inc.
*PRIOR TO MANUFACTURII MODELS REQUIRE CUSTON BY SIGNING. CUSTOMER A	MER SIGN-OFF.	MM AND TOLERANCES ARE: X = +/- 0.5	TITLE: RACK PDU SPECIFICATION	
THIS ORDER IS NON-CANC		.X = +/- 0.25 .XX = +/- 0.13 X° = +/- 0.5°	DRAWING NUMBER: SP-PL8732	SHEET: 1 OF 2
		-	-	

THIS SPECIFICATION AND ITS CONTENTS ARE THE PROPERTY OF GATEVIEW TECHNOLOGIES, INC. AND SHALL NOT BE COPIED OR REPRODUCED FOR ANY PURPOSES OTHER THAN APPLICATION OF PRODUCT MANUFACTURED BY GATEVIEW TECHNOLOGIES. THIS DRAWING IS SUBJECT TO CHANGE WITHOUT NOTICE.







MADE AND ROBOTICALLY SOLDERED IN THE USA

POWERLOK

WIADE AND HODO HOALET SOLDLINED IN THE GOA			
UNLESS OTHERWISE SPECIFIED, ALL DIMENSIONS ARE IN MM AND TOLERANCES ARE: X = +/- 0.5 .XX = +/- 0.13 X' = +/- 0.5'	Gateview Technologies, Inc.		
	TITLE: RACK PDU SPECIFICATION		
	DRAWING NUMBER: SP-PL8732	SHEET: 2 OF 2	
	SPECIFIED, ALL DIMENSIONS ARE IN MM AND TOLERANCES ARE: X = +/- 0.5 .X = +/- 0.25 .XX = +/- 0.13	SPECIFIED, ALL DIMENSIONS ARE IN MM AND TOLERANCES ARE: X = +/- 0.25 .XX = +/- 0.13 Gateview Technolo TITLE: RACK PDU SPECIFICATI DRAWING NUMBER: SP. B. 9722	

THIS SPECIFICATION AND ITS CONTENTS ARE THE PROPERTY OF GATEVIEW TECHNOLOGIES, INC. AND SHALL NOT BE COPIED OR REPRODUCED FOR ANY PURPOSES OTHER THAN APPLICATION OF PRODUCT MANUFACTURED BY GATEVIEW TECHNOLOGIES. THIS DRAWING IS SUBJECT TO CHANGE WITHOUT NOTICE.